

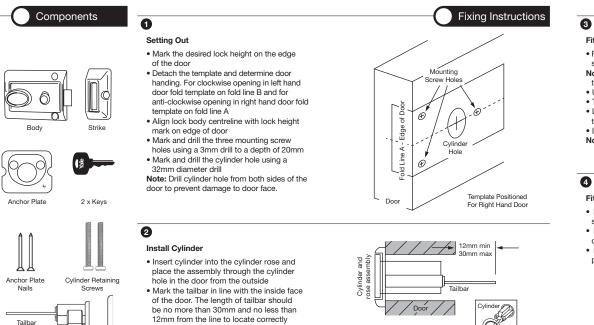
CYL4[®]: With One Key Security you can use a single key to operate all the locks in your home. This lock can be supplied keyed alike in any quantity and keyed alike to a variety of ASSA ABLOY locks including most similar products of other makes. Get One Kev one key convenience simply by asking your retailer. Security

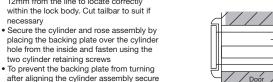
Nightlatch **Yale Rim Cylinder Nightlatch**

MC170 Nightlatch: For timber hinged doors Operation: Opens by key from outside and turn knob from inside. Application: Replacement or new installation for inward opening hinged doors.

necessary

it with the two nails supplied





Backing

Cylinder retaining screws x 2

Anchor Plate Nails x 2

Cylinder Rose

plate

Door

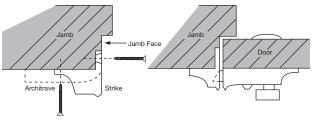
Fit Lock Body

the tailbar

the latch bolt

Fitting The Strike

- Position strike and check alignment with lock body. Secure strike to jamb using screws provided



An ASSA ABLOY Group brand

Mounting Screws

Cylinder

Rose



- Place lock body over the cylinder backing plate so that the tailbar locates in the driver slot and screw lock body to the door
- Note: Ensure that the keys are not in the cylinder at this time to prevent misalignment of
- Using the key, check lock for correct function
- To unlock turn key clockwise or anti-clockwise to withdraw latch bolt
- Latch holdback withdraw latch bolt using inside thumb turn and move snib to hold
- Latch deadlocking with latch bolt in locked position move snib to hold latch bolt Note: Latch deadlocking will also prevent access by keys

- Position strike on the jamb directly opposite the lock body and mark the outline of the strike on the jambs face and architrave if fitted
- Mortice out the jambs face so that the strike flange is flush with the jamb face. Check out the architrave to suit if fitted

