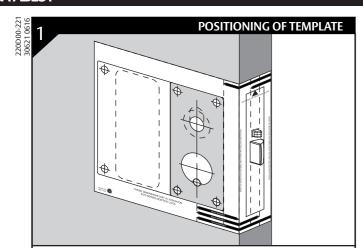


## DETENTION FURNITURE MOUNTING INSTRUCTIONS

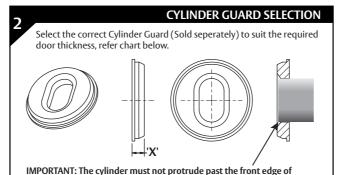
220D00/50

220D00/45

220D00/40



- Assemble mortice lock into door using the mounting instructions supplied with the mortice lock.
- Align template with cover plate on mortice lock.
- Mark and drill necessary holes accurately. Remember to mark both sides of door. Do not drill right through door from one side to prevent possible damage to door.



the Cylinder Guard and not deeper than the inside edge of the chamfer.		
PART NUMBER	DOOR THICKNESS	HEIGHT (X)
220D00/60	55 - 60mm	9mm
220D00/55	50 - 55mm	11.5mm

45 - 50mm

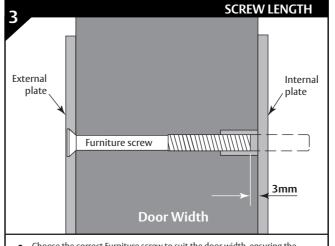
40 - 45mm

35 - 40mm

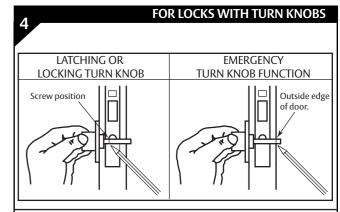
14mm

16.5mm

19mm



- Choose the correct Furniture screw to suit the door width, ensuring the
  Furniture screws do not protrude past the opposite face of the door.
   If screws require cutting to length then ensure that ends are deburred and a
- If screws require cutting to length then ensure that ends are deburred and a thread adhesive (e.g. Loctite) is applied to screw end to prevent screw from working loose.

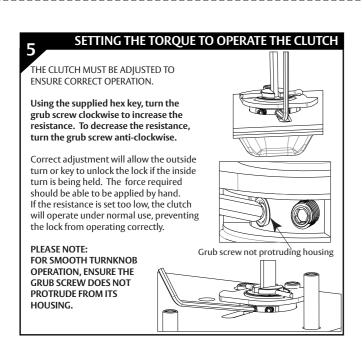


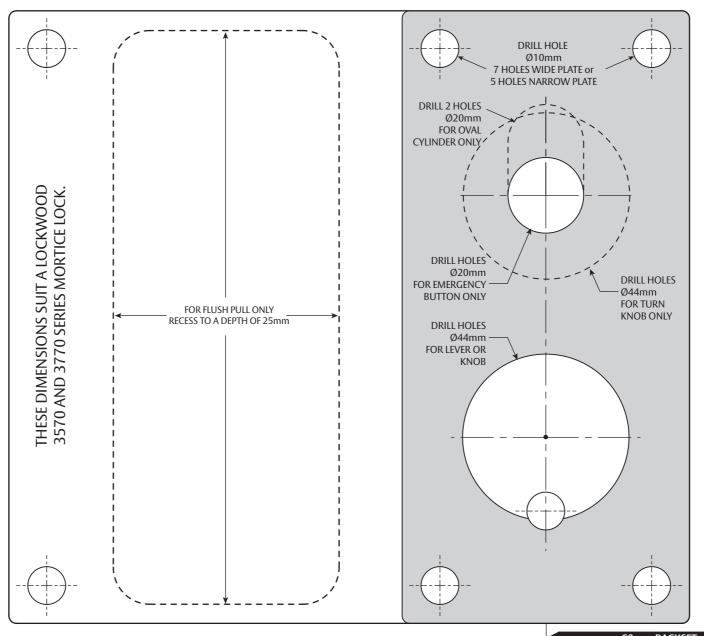
- Mark correct length of connecting bar as shown.
  - For Latching or Locking turn knob, mark the connecting bar at the edge of the screw on the mounted lock case.

TOP EDGE OF FACE PLATE

- For Emergency turn knob, mark the connecting bar at the outside edge of the door.
- Cut connecting bar to length, rememberring to remove the burr.
- NOTE: When lockset is in unlocked condition, turn knob to be vertical.

FOLD ALONG DOTTED LINE AND ALIGN TEMPLATE WITH EDGE OF DOOR





**RIGHT HAND LEVER** 

60mm BACKSET
89mm BACKSET

## **LEFT HAND LEVER** TOP EDGE OF FACE PLATE DRILL HOLE Ø10mm 7 HOLES WIDE PLATE or 5 HOLES NARROW PLATE DRILL 2 HOLES FOR OVAL CYLINDER ONLY FOLD ALONG DOTTED LINE AND ALIGN TEMPLATE WITH EDGE OF DOOR THESE DIMENSIONS SUIT A LOCKWOOD 3570 AND 3770 SERIES MORTICE LOCK. DRILL HOLES DRILL HOLES FOR EMERGENCY Ø44mm **BUTTON ONLY** FOR TURN **KNOB ONLY** FOR FLUSH PULL ONLY RECESS TO A DEPTH OF 25mm DRILL HOLES FOR LEVER OR KNOB

